KOBELCO

Performance Design

SK 140 SR LC

KOBELCO

SK 140 SRu:

- Bucket capacity:
- 0.24 0.70 m³
- Engine power:
- 86 kW/2,200 min⁻¹
- Operating weight:
- 15,000 18,000 kg

KOBELCO

美丽

Complies with the EU Stage V exhaust emission regulation

Built for Perfectionists™



Performance Design

SK140SRLC of KOBELCO has realised a completely new value by harmonising PERFORMANCE – greater efficiency and productivity with an increased power and speed and DESIGN – operator-based operability and comfort, refusing to accept any compromises.

In pursuit of unique and matchless machines which are unforgettable once you use them, KOBELCO will continue to rise to meet every challenge.

THE ULTIMATE IN SIMPLE AND ELEGANT DESIGN

Our pursuit of functional beauty and aesthetic sense produced a new interior design.

Jog dial

This jog dial integrates multiple functions to realise simple operations. Even with gloved hands, the operator can set various machine conditions without stress.

LED backlights

The switches and dials have LED backlights – they provide a bright, clear view in the dark and set a luxurious mood.





UNFORGETTABLE COMFORT

Air suspension seat

A GRAMMER* seat is installed as standard equipment, which achieves excellent shock absorption and superior ride comfort.

*GRAMMER is trademark of GRAMMER AG. registered in Germany and other countries.

2 Air conditioner blowing from the rear

Air is blown against the operator's waist and the back of their head, offering more comfortable operation.

3 Lever angles allow for comfortable operations

The operator can move the levers horizontally without twisting their wrist, which reduces the fatigue caused by the operations.




New hydraulic control

Our newly upgraded hydraulic control system responds to shorter lever strokes than current models, delivering swifter, more precise movement and improved lever operability.

4 LED door light

The LED interior light automatically turns on when the door is opened or when the ignition is set to OFF. This ensures easy entry and exit at nighttime.

5 Parallel wipers secure a wide field of view





KOBELCO





SAFETY ON FULL DISPLAY

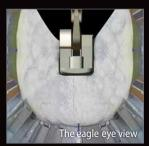
Standard 3 Sides Safety Camera System

Our high-resolution, large display shows right, left and rear side cameras together. Multiple display allows the operator to customize viewing needs to enhance operator awareness and jobsite safety.











Large 10-Inch Color Monitor

The easy-to-operate menu screen and recognizable icons assist the operator to select the most important information needed to ensure jobsite safety and machine control.



Dial in the Right Information

Simply turn the jog dial to the right or left to select an operational feature, then press the dial to confirm selection.









GREATER MULTI-FUNCTION CAPABILITIES



TYPES OF ATTACHMENT MODE

	TYPE	MODE	OBJECTIVE OF MODE			
	\mathcal{L}_{c}	Bucket	Balance in operations such as levelling can be adjusted.			
CURRENT MODE		Breaker	Arm regeneration function considering front attachment weight is provided beforehand.			
	B	Nibbler (crusher)	Change of arm speed due to nibbler (crusher) opening/closing is reduced.			


	TYPE	MODE	OBJECTIVE OF MODE			
	\rightarrow	Rotating grapple	Swing operation on slope while raising attachment/ equipment becomes possible. Boom 2-speed systems is controlled by proportional valve.			
NEWLY	4	Processor	N&B flow rate is set to maximum specifically. Regeneration of arm in operation while using front attachment is changed.			
ADDED MODE	8	Thumb bucket	Swing operation while raising attachment/equipment and opening thumb bucket becomes possible.			
	dem	Tilt rotator	When combined operation with arm is performed, hydraulic interference is prevented.			
		Spare mode for custom setting	This mode should be customized at each field. This is provided for front attachment other than those described above.			

Adjustment for hydraulic flow

Divide ratio of hydraulic flow can be adjusted by service factory for custom usage.




NON-STOP OPERATION BY INDr





iNDr Filter

A high-density mesh filter blocks dust intruding during air intake. This prevents the cooling device and the air cleaner from clogging with dust and maintains their performances. The ridges of the corrugated filter allow the air to pass through, and the grooves collect the dust, which prevents the filter from clogging.



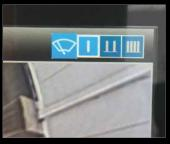
How the filter catches dust

CONVENIENT AND SENSIBLE EQUIPMENT



Engine start password

A password is required when starting the engine for greater security. The initial password must be set at our workshop.



Wiper adjustment function

In addition to the intermittent wiper mode and continuous wiper mode, the one-time wiper mode was added.



Parallel wipers/Roll sun shade



Console mount

The console-integrated seat allows for comfortable operation.



AM/FM Bluetooth® (hands-free)

Bluetooth* is a registered trademark f the Bluetooth SIG Inc.



USB port/12 V power outlet



Smartphone holder

You can use the holder with your smartphone connected to the USB port.



Built-in rear camera/right camera




Openable FOPS guard

The openable guard allows for easy maintenance.



Urea tank

Urea filter cap is placed on the step for easy access.



Floating dozer (Option)

Floating dozer assists in easier leveling work.

Floating function can be activated by the switch which is integrated into the dozer control lever.





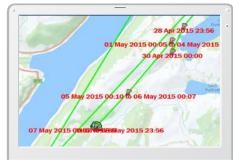


Direct Access to Operational Status

Location Data

Accurate location data can be obtained even from sites where communications are difficult.







Work data Latest location Location records

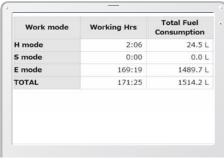
Operating Hours

- A comparison of operating times of machines at multiple locations shows which locations are busier and more profitable.
- Operating hours on site can be accurately recorded, for running time calculations needed for rental machines, etc.

Daily report

Fuel Consumption Data

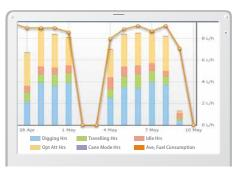
Data on fuel consumption and idling times can be used to indicate improvements in fuel consumption.



Fuel consumption

Graph of Work Content

The graph shows how working hours are divided among different operating categories, including digging, idling, travelling and optional operations.



Work status

Maintenance Data and Warning Alerts

Machine Maintenance Data

- Provides maintenance status of separate machines operating at multiple sites.
- Maintenance data is also relayed to KOBELCO service personnel, for more efficient planning of periodic servicing.

Model	Serial No.	Hour		
House		Meter	Engine Oil	
SK135SRLC-	YH07-09721	72411-	424	
3/SK140SRL	0.38/0.35	734 Hr	434	
SK135SRLC-	YH07-09789	73 Hr	429	
3/SK140SRL	0.38/0.35	/3 FI	429	
SK210LC-9	YQ13-10454	960 Hr	58	
SK210LC-9	0.8/0.7	900 HI	30	
SK210LC-9	YQ13-10481	549 Hr	49	
SK210LC-9	0.8/0.7	349 Hi	490	
SK75SR-	YT08-30374			

Maintenance

Warning Alerts

This system warns an alert if an anomaly is sensed, preventing damage that could result in machine downtime.

Alarm Information Can Be Received through E-mail

Alarm information or maintenance notice can be received through E-mail, using a computer or cell phone.



Alarm messages can be received on mobile device.

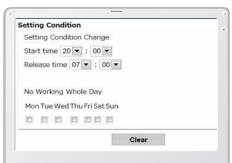
Daily/Monthly Reports

Operational data downloaded onto a computer helps in formulating daily and monthly reports.

Security System

Engine Start Alarm

The system can be set an alarm if the machine is operated outside designated time.



Engine start alarm outside prescribed work time

Area Alarm

It can be set an alarm if the machine is moved out of its designated area to another location.



Alarm for outside of reset area

Specifications



Model	ISUZU MOTORS LIMITED 4JJ1XDDV A01			
Туре	Four-cycle, liquid-cooled, direct injection diesel, turbo charged complies with EU Stage V exhaust emission regulation			
No. of cylinders	4			
Bore and stroke	95.4 mm x 104.9 mm			
Displacement	2.999 L			
Rated power output	78.6 kW/2,200 min ⁻¹ (ISO 9249: with fan)			
nateu power output	86 kW/2,200 min ⁻¹ (ISO 14396: without fan)			
Max. torque	354 N·m/1,800 min ⁻¹ (ISO 9249: with fan)			
iviax. torque	375 N·m/1,800 min ⁻¹ (ISO 14396: without fan)			

Travel system

T	Variable displacement piston,
Travel motors	two-speed motors
Travel brakes	Hydraulic brake
Parking brakes	Wet multiple plate
Travel shoes	46 each side
Travel speed	3.4/5.6 km/h
Drawbar pulling force	140 kN (SAE)
Gradeability	70% {35°}



Cab & control



Hydraulic system

Pump					
Туре	Two variable displacement piston pumps + one gear pump				
Max. discharge flow	2 x 142 L/min 1 x 66 L/min				
Relief valve setting					
Boom, arm and bucket	34.3 MPa				
Travel circuit	34.3 MPa				
Swing circuit	28.0 MPa				
Control circuit	5.0 MPa				
Pilot control pump	Gear type				
Main control valves	12-spool				
Oil cooler	Air cooled type				

All-weather, sound-suppressed steel cab mounted on the silicon-sealed viscous mounts and equipped with a heavy, insulated floor mat

Two hand levers and two foot pedals for travel Two hand levers for excavating and swing Electric rotary-type engine throttle

Noise levels				
External	99 dB(A)			
Operator	74 dB(A)			



Boom, arm & bucket

Boom cylinders	100 mm x 1,092 mm
Arm cylinder	115 mm x 1,116 mm
Bucket cylinder	100 mm x 903 mm



Swing system

Swing motor	One fixed displacement piston motor
Brake	Hydraulic; locking automatically when the swing control lever is in the neutral position
Parking brake	Wet multiple plate
Swing speed	11.0 min ⁻¹
Tail swing radius	1,490 mm
Swing torque	40.4 kN·m



Refilling capacities & lubrications

Fuel tank	186 L
Cooling system	17 L
Engine oil	17 L
Travel reduction gear	2 x 2.1 L
Swing reduction gear	1.65 L
Undraulie ail tank	89.9 L tank oil level
Hydraulic oil tank	182 L hydraulic system
DEF/Urea tank	20.7 L



Attachments

Backhoe bucket and combination.

	Use		Backhoe bucket						
USE		Normal digging							
Pucket capacity	ISO heaped	m³	0.24	0.31	0.38	0.45	0.50	0.57	0.70
Bucket capacity	Struck	m³	0.20	0.23	0.28	0.35	0.38	0.43	0.52
Ononing width	With side cutter	mm	590	700	800	915	1,000	1,100	1,275
Opening width	Without side cutter	mm	500	640	740	855	940	1,040	1,180
No. of teeth		3	3	4	4	5	5	5	
Bucket weight kg		280	300	340	360	390	410	440	
Combination	2.38 m arm		0	0	0	0	0	Δ	Δ
	2.84 m arm		0	0	0	Δ	X	X	×

○ Standard ○ Recommended

 \triangle Loading only

 \times Not recommended



Working ranges

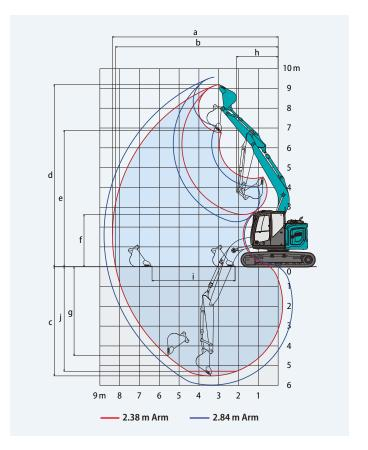
Unit: m

Boom	4.68 m			
Range	2.38 m	2.84 m		
a- Max. digging reach	8.37	8.81		
b- Max. digging reach at ground level	8.21	8.66		
c- Max. digging depth	5.51	5.97		
d-Max. digging height	9.19	9.56		
e- Max. dumping clearance	6.76	7.12		
f- Min. dumping clearance	2.63	2.26		
g- Max. vertical wall digging depth	4.49	4.94		
h-Min. swing radius	2.13	2.52		
i- Horizontal digging stroke at ground level	4.19	4.68		
j- Digging depth for 2.4 m (8') flat bottom	5.28	5.77		
Bucket capacity ISO heaped m ³	0.50	0.38		



Unit: kN

Arm length	2.38 m	2.84 m		
Bucket digging force	105.4			
Arm crowding force	64.0	58.0		



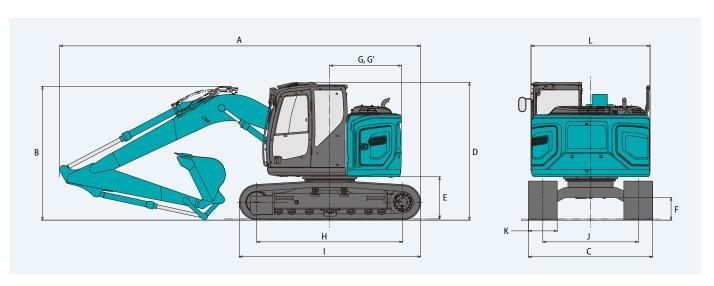
Dimensions

Unit: mm

Arn	n length	2.38 m	2.84 m	
Α	Overall length	7,530	7,550	
В	Overall height (to top of boom)	2,790	3,140	
C	Overall width (600 mm shoe)	2,5	590	
D	Overall height (to top of cab)	2,8	370	
Е	Ground clearance of rear end*	880		
F	Ground clearance* {with dozer}	425	{410}	

G	Tail swing radius {additional counterweight}	1,490 {1,610**/1,670***}
G'	Distance from centre of swing to rear end {additional counterweight}	1,490 {1,610**/1,670***}
Н	Tumbler distance	3,040
-1	Overall length of crawler	3,780
J	Track gauge	1,990
K	Shoe width	600
L	Overall width of upperstructure	2,480

*Without including height of shoe lug **580 kg counterweight ***1,000 kg counterweight



Operating weight & ground pressure

Standard boom

Boom: 4.68 m Arm: 2.38 m Bucket: 0.5 m³ ISO heaped bucket Dozer: without

	HD shoes						eogrip oes	Rubber pad shoes
Shoes (mm)	500	6	00	700	800	5	00	500
Counterweight				stan	dard			
Ground pressure (kPa)	45.1	38	3.2	33.2	29.5	4	4.4	45.2
Operating weight (kg)	15,200	15,	400	15,600	15,900	15	,000	15,300
		HD shoes						
Shoes (mm)	500	600	700	800	500	600	700	800
Counterweight		+ 58	+ 580 kg			+ 1,0	00 kg	
Ground pressure (kPa)	46.8	39.6	34.5	30.6	48.1	40.7	35.4	31.3
Operating weight (kg)	15,700	16,000	16,200	16,400	16,200	16,400	16,600	16,900

Boom: 4.68 m Arm	: 2.38 m Bucket	: 0.5 m³ ISO heap	ed bucket D	ozer: with			
		HD shoes			В	S Geogrip shoes	Rubber pad shoes
Shoes (mm)	500	600		700		500	500
Dozer (mm)	2,490	2,590		2,690 2,4		2,490	2,490
Counterweight			9	tandard			
Ground pressure (kPa)	47.5	40.2		35.0		46.8	47.5
Operating weight (kg)	16,000	16,200		16,500		500 15,800	
			1	HD shoes			
Shoes (mm)	500	600	700	500		600	700
Dozer (mm)	2,490	2,590	2,690	2,490)	2,590	2,690
Counterweight		+ 580 kg	+ 580 kg			+ 1,000 kg	
Ground pressure (kPa)	49.2	41.6	36.2	50.4		42.7	37.1
Operating weight (kg)	16,500	16,800	17,000	17,00	0	17,200	17,500

Boom: 4.68 m Arm: 2.84 m Bucket: 0.38 m³ ISO heaped bucket Dozer: without

	HD shoes						eogrip oes	Rubber pad shoes
Shoes (mm)	500	60	00	700	800	5	500	500
Counterweight				stan	dard			
Ground pressure (kPa)	45.1	38	.2	33.2	29.5	4	4.4	45.1
Operating weight (kg)	15,100	15,4	100	15,600	15,900	15	,000	15,300
		HD shoes						
Shoes (mm)	500	600	700	800	500	600	700	800
Counterweight		+ 580	+ 580 kg			+ 1,0	00 kg	
Ground pressure (kPa)	46.8	39.6	34.5	30.6	48.0	40.6	35.3	31.3
Operating weight (kg)	15,700	16,000	16,200	16,400	16,200	16,400	16,600	16,900

Boom: 4.68 m Arm: 2.84 m Bucket: 0.38 m³ ISO heaped bucket Dozer: with

16,800

16,500

			1						
		HD shoes				B	SS Geogrip shoes		er pad oes
Shoes (mm)	500	600		70	00		500	5	00
Dozer (mm)	2,490	2,590		2,690			2,490	2,4	490
Counterweight			standard						
Ground pressure (kPa)	47.4	40.2	40.2		35.0		46.7	4	7.5
Operating weight (kg)	15,900	16,200		16,	500	15,800		16,100	
	HD shoes								
Shoes (mm)	500	600	7	700	500		600		700
Dozer (mm)	2,490	2,590	2,	,690	2,490		2,590		2,690
Counterweight		+ 580 kg	+ 580 kg				+ 1,000 kg	·	
Ground pressure (kPa)	49.2	41.6	3	36.2	50.4		42.7		37.1

17,000

17,000

17,200

17,500

Operating weight (kg)

Two-piece boom specifications





Working ranges

Unit: m a- Max. digging reach 8.83 9.27 b-Max. digging reach at ground level 8.68 9.12 c- Max. digging depth 5.69 6.15 d-Max. digging height 9.88 9.53 e-Max. dumping clearance 7.11 7.46 f- Min. dumping clearance 0.93 0.47 g-Max. vertical wall 4.63 5.10 digging depth 2.55 h-Min. swing radius 2.18 i- Horizontal digging stroke 5.70 6.59 at ground level j- Digging depth for 2.4 m (8') 5.57 6.04 flat bottom

Digging force (ISO 6015)

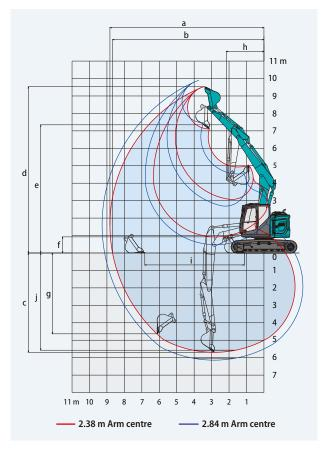
Bucket capacity ISO heaped m³

		011111111
Arm length	2.38 m	2.84 m
Bucket digging force	10	5.4
Arm crowding force	64.0	58.0

0.50

0.38

Unit: kN



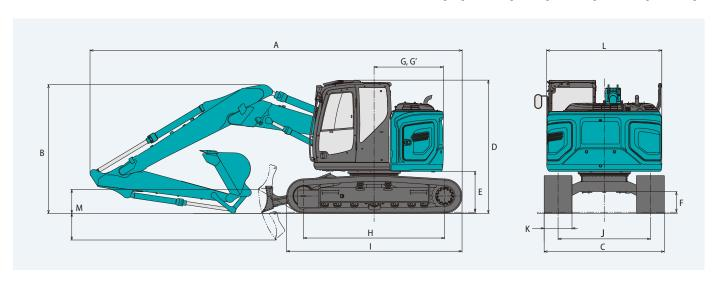


Dimensions

Arn	n length	2.38 m	2.84 m	
Α	Overall length	8,020	8,080	
В	Overall height (to top of boom)	2,770	3,090	
C	Overall width (600 mm shoe)	2,590		
D	Overall height (to top of cab)	2,8	370	
Е	Ground clearance of rear end*	880		
F	Ground clearance*	410		

		01114111111
G	Tail swing radius {additional counterweight}	1,490 {1,610**/1,670***}
G′	Distance from centre of swing to rear end {additional counterweight}	1,490 {1,610**/1,670***}
Н	Tumbler distance	3,040
-1	Overall length of crawler	3,780
J	Track gauge	1,990
K	Shoe width	600
L	Overall width of upperstructure	2,480
М	Dozer blade (up/down)	515/575

*Without including height of shoe lug **580 kg counterweight ***1,000 kg counterweight



Unit: mm

Offset boom specifications



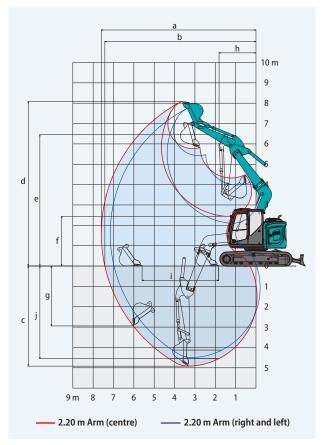


Working ranges

						Unit: m
Boom			Offset	boom		
Arm		2.20 m			2.50 m	
Range	Max. left	Centre	Max. right	Max. left	Centre	Max. right
a- Max. digging reach	7.18	7.60	7.16	7.44	7.86	7.42
b- Max. digging reach at ground level	6.99	7.42	6.98	7.26	7.69	7.24
c- Max. digging depth	4.52	4.92	4.50	4.81	5.22	4.80
d- Max. digging height	7.75	8.09	7.74	7.91	8.25	7.90
e- Max. dumping clearance	5.43	5.77	5.42	5.59	5.93	5.58
f- Min. dumping clearance	2.11	2.44	2.10	1.82	2.15	1.81
g- Max. vertical wall digging depth	2.62	2.94	2.61	2.90	3.23	2.89
h- Min. swing radius	1.88	1.83	2.13	1.93	1.87	2.19
i- Horizontal digging stroke at ground level	3.78	3.76	3.78	4.25	4.22	4.25
j- Digging depth for 2.4 m (8') flat bottom	4.15	4.55	4.13	4.47	4.87	4.45
Bucket capacity ISO heaped m ³	0.45	0.45	0.45	0.38	0.38	0.38

Digging force (ISO 6015)

Arm length	2.20 m	2.50 m		
Bucket digging force	92.9			
Arm crowding force	61.9	57.3		

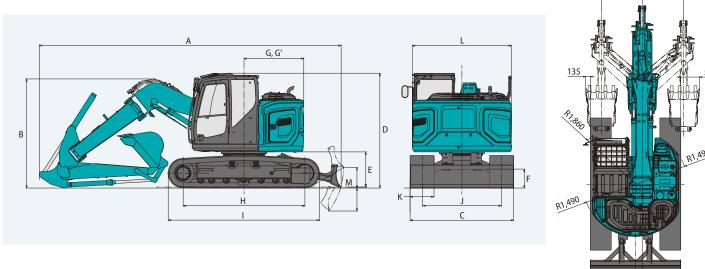


Dimensions

Arn	n length	2.20 m	2.50 m
Α	Overall length	7,550	7,570
В	Overall height (to top of boom)	2,730	2,750
C	Overall width (600 mm shoe)	2,5	90
D	Overall height (to top of cab)	2,8	370
Е	Ground clearance of rear end*	88	30
F	Ground clearance*	41	10
G	Tail swing radius {additional counterweight}	1,490 {1,610	**/1,670***}

		Unit: mm
G′	Distance from centre of swing to rear end {additional counterweight}	1,490 {1,610**/1,670***}
Н	Tumbler distance	3,040
1	Overall length of crawler	3,780
J	Track gauge	1,990
K	Shoe width	600
L	Overall width of upperstructure	2,480
М	Dozer blade (up/down)	515/575

*Without including height of shoe lug **580 kg counterweight ***1,000 kg counterweight



Unit: kN

Arm length: 2.20 m

190

Operating weight & ground pressure



+ 1,000 kg

38.6

18,200

51.8

17,500

52.5

17,800

Two-piece boom

Counterweight

Ground pressure (kPa)

Operating weight (kg)

51.3

17,200

Boom: Two-piece Arm: 2.38 m Bucket: 0.5 m³ ISO heaped bucket Dozer: without

•					•							
				HD :	shoes				BS Ge sho		Rubbe sho	
Shoes (mm)	50	00	60	00	70	00	80	00	50	00	50	00
Counterweight		standard										
Ground pressure (kPa)	47	47.1 39.9 34.7 30.8 46.4							4	7.2		
Operating weight (kg)	15,	900	16,1	00	16,3	300	16,6	500	15,	15,700 16,000		.000
		HD s	hoes		BS Geogrip shoes	Rubber pad shoes		HD s	hoes		BS Geogrip shoes	Rubber pad shoes
Shoes (mm)	500	600	700	800	500	500	500	600	700	800	500	500
Counterweight			+ 58	80 kg					+ 1,0	00 kg		
Ground pressure (kPa)	48.9 41.4 35.9 31.9 48.2 48.9 50.1 42.4 36.8 32						32.6	49.4	50.2			
Operating weight (kg)	16,400	16,700	16,900	17,100	16,300	16,600	16,900	17,100	17,300	17,600	16,700	17,000

Boom: Two-piece Arm: 2.38 m Bucket: 0.5 m³ ISO heaped bucket Dozer: with

boom. Two piece 7	11111. 2.30 11	i bucket.	0.5 111 150	neapea b	ucket Doz	CI. WILLI				
			HD sh	ioes				ogrip Des		er pad oes
Shoes (mm)	50	00	60	0	70	00	50	00	5	00
Dozer (mm)	2,4	190	2,5	590	2,690 2,490		2,490		2,4	190
Counterweight		standard								
Ground pressure (kPa)	49	9.5	41	.9	36	5.5	48	3.8	4	9.6
Operating weight (kg)	16,	700	16,9	900	17,	200	16,	500	16	.800
		HD shoes		BS Geogrip shoes	Rubber pad shoes		HD shoes		BS Geogrip shoes	Rubber pad shoes
Shoes (mm)	500	600	700	500	500	500	600	700	500	500
Dozer (mm)	2,490	2,590	2,690	2,490	2,490	2,490	2,590	2,690	2,490	2,490

51.3

17,400

52.5

17,700

44.4

17,900

50.6

17,100

Boom: Two-piece Arm: 2.84 m Bucket: 0.38 m³ ISO heaped bucket Dozer: without

43.4

17,500

+ 580 kg

37.7

17,700

	BS Geogrip shoes	Rubber pad shoes				
Shoes (mm)	500	600	700	800	500	500
Counterweight			stand	dard		
Ground pressure (kPa)	47.1	39.9	34.7	30.8	46.4	47.2
Operating weight (kg)	15,800	16,600	15,700	16,000		

		HD s	hoes		BS Geogrip shoes	Rubber pad shoes	HD shoes				BS Geogrip shoes	Rubber pad shoes
Shoes (mm)	500	600	700	800	500	500	500	600	700	800	500	500
Counterweight		+ 580 kg + 1,000 kg										
Ground pressure (kPa)	48.9	41.4	35.9	31.9	48.2	48.9	50.1	42.4	36.8	32.6	49.4	50.2
Operating weight (kg)	16,400	16,700	16,900	17,100	16,300	16,600	16,800	17,100	17,300	17,600	16,700	17,000

Boom: Two-piece Arm: 2.84 m Bucket: 0.38 m³ ISO heaped bucket Dozer: with

boom. Two piece 7	min. 2.0 min backet.	0.50 111 150 1	iicapca i	Jucket De	ZCI. WICH				
		HD shoe					eogrip oes	Rubbe sho	
Shoes (mm)	500	600		70	0	50	00	50	00
Dozer (mm)	2,490	2,590		2,6	90	2,4	190	2,4	190
Counterweight				stan	dard				
Ground pressure (kPa)	49.5	41.9		36	.4	48	3.8	49	9.6
Operating weight (kg)	16,600	16,900)	17,2	200	16,	500	16,	800
	HD shoes		BS Geogrip shoes	Rubber pad shoes		HD shoes		BS Geogrip shoes	Rubber pad shoes

		HD shoes			Rubber pad shoes	HD shoes			BS Geogrip shoes	Rubber pad shoes	
Shoes (mm)	500	600	700	500	500	500	600	700	500	500	
Dozer (mm)	2,490	2,590	2,690	2,490	2,490	2,490	2,590	2,690	2,490	2,490	
Counterweight			+ 580 kg	+ 1,000 kg				+ 1,000 kg	000 kg		
Ground pressure (kPa)	51.3	43.4	37.7	50.5	51.3	52.5	44.4	38.6	51.8	52.5	
Operating weight (kg)	17,200	17,500	17,700	17,100	17,400	17,700	17,900	18,200	17,500	17,800	

Operating weight & ground pressure

Offset boom

Boom: Offset Arm: 2.20 m Bucket: 0.45 m³ ISO heaped bucket Dozer: with

		HD shoes		BS Geogrip shoes	Rubber pad shoes
Shoes (mm)	500	600	700	500	500
Dozer (mm)	2,490	2,590	2,690	2,490	2,490
Counterweight			standard		
Ground pressure (kPa)	49.0	41.4	36.0	48.3	49.0
Operating weight (kg)	16,500	16,700	17,000	16,300	16,600

		HD shoes			Rubber pad shoes		HD shoes		BS Geogrip shoes	Rubber pad shoes
Shoes (mm)	500	600	700	500	500	500	600	700	500	500
Dozer (mm)	2,490	2,590	2,690	2,490	2,490	2,490	2,590	2,690	2,490	2,490
Counterweight	+ 580 kg					+ 1,000 kg				
Ground pressure (kPa)	50.7	42.9	37.3	50.0	50.7	51.9	43.9	38.2	51.2	52.0
Operating weight (kg)	17,000	17,300	17,600	16,900	17,200	17,500	17,700	18,000	17,300	17,600

Boom: Offset Arm: 2.50 m Bucket: 0.38 m³ ISO heaped bucket Dozer: with

		HD shoes		BS Geogrip shoes	Rubber pad shoes
Shoes (mm)	500	600	700	500	500
Dozer (mm)	2,490	2,590	2,690	2,490	2,490
Counterweight			standard		
Ground pressure (kPa)	49.1	41.5	36.1	48.4	49.1
Operating weight (kg)	16,500	16,800	17,000	16,300	16,600

		HD shoes			Rubber pad shoes	HD shoes			BS Geogrip shoes	Rubber pad shoes
Shoes (mm)	500	600	700	500	500	500	600	700	500	500
Dozer (mm)	2,490	2,590	2,690	2,490	2,490	2,490	2,590	2,690	2,490	2,490
Counterweight	Counterweight + 580 kg					+ 1,000 kg				
Ground pressure (kPa)	50.8	43.0	37.4	50.1	50.9	52.0	44.0	38.3	51.3	52.1
Operating weight (kg)	17,100	17,300	17,600	16,900	17,200	17,500	17,800	18,000	17,300	17,600

Lift capacities

SK140SRIG SK140SRLC-7

SK140SRLG Offset Boom

SK140SRLC-7



Rating over side or 360 degrees

Relief valve setting: 34.3 MPa

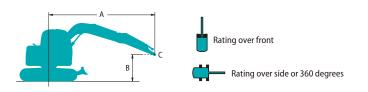
SK140SRL	С	Boom: 4.68	8 m Arm: 2.38	3 m Bucket: v	vithout Coun	terweight: 3,1	50 kg Shoe: 6	00 mm Doze	r: blade up			
		1.5	5 m	3.0	m	4.5	5 m	6.0	m	At max	. reach	
В						1				1		Radius
7.5 m	kg									*2,270	*2,270	3.82 m
6.0 m	kg					*3,390	*3,390			*1,800	*1,800	5.56 m
4.5 m	kg			*4,300	*4,300	*3,670	*3,670	*3,380	2,410	*1,670	*1,670	6.50 m
3.0 m	kg			*6,560	*6,560	*4,430	3,590	3,620	2,320	*1,670	*1,670	7.00 m
1.5 m	kg			*5,220	*5,220	*5,250	3,310	3,490	2,210	*1,760	1,700	7.13 m
G.L.	kg			*6,040	5,660	5,220	3,140	3,400	2,120	*1,980	1,730	6.94 m
−1.5 m	kg	*5,330	*5,330	*8,040	5,670	5,160	3,090	3,370	2,100	*2,440	1,940	6.38 m
−3.0 m	kg	*9,110	*9,110	*6,420	5,810	*4,440	3,160			*3,370	2,520	5.35 m

SK140SRL	C	Boom: 4.68	3 m Arm: 2.38	3 m Bucket: v	vithout Coun	terweight: 3,1!	50 kg + 580 kg	Shoe: 600 m	m Dozer: bla	de up		
		1.5	m	3.0) m	4.5	m	6.0	m	At max	. reach	
В				1		1				1		Radius
7.5 m	kg									*2,270	*2,270	3.82 m
6.0 m	kg					*3,390	*3,390			*1,800	*1,800	5.56 m
4.5 m	kg			*4,300	*4,300	*3,670	*3,670	*3,380	2,630	*1,670	*1,670	6.50 m
3.0 m	kg			*6,560	*6,560	*4,430	3,910	*3,630	2,550	*1,670	*1,670	7.00 m
1.5 m	kg			*5,220	*5,220	*5,250	3,640	3,790	2,430	*1,760	*1,760	7.13 m
G.L.	kg			*6,040	*6,040	*5,650	3,460	3,690	2,340	*1,980	1,920	6.94 m
−1.5 m	kg	*5,330	*5,330	*8,040	6,250	*5,450	3,410	3,670	2,320	*2,440	2,150	6.38 m
−3.0 m	kg	*9,110	*9,110	*6,420	6,390	*4,440	3,480			*3,370	2,780	5.35 m

SK140SRL0	C	Boom: 4.68	8 m Arm: 2.38	3 m Bucket: v	vithout Coun	terweight: 3,1!	50 kg + 1,000 k	g Shoe: 600	mm Dozer: b	ade up		
	Α	1.5	5 m	3.0) m	4.5	m	6.0) m	At max	. reach	
В				1								Radius
7.5 m	kg									*2,270	*2,270	3.82 m
6.0 m	kg					*3,390	*3,390			*1,800	*1,800	5.56 m
4.5 m	kg			*4,300	*4,300	*3,670	*3,670	*3,380	2,800	*1,670	*1,670	6.50 m
3.0 m	kg			*6,560	*6,560	*4,430	4,150	*3,630	2,710	*1,670	*1,670	7.00 m
1.5 m	kg			*5,220	*5,220	*5,250	3,870	*3,950	2,600	*1,760	*1,760	7.13 m
G.L.	kg			*6,040	*6,040	*5,650	3,700	3,910	2,510	*1,980	*1,980	6.94 m
−1.5 m	kg	*5,330	*5,330	*8,040	6,670	*5,450	3,650	*3,880	2,490	*2,440	2,300	6.38 m
−3.0 m	kg	*9,110	*9,110	*6,420	*6,420	*4,440	3,720			*3,370	2,970	5.35 m

SK140SRI	LC	Boom: 4	.68 m Arm	: 2.84 m Bu	ıcket: withou	t Counter	weight: 3,150	0 kg Shoe:	600 mm D	ozer: blade ι	ір			
	Α	1.5	5 m	3.0) m	4.5	5 m	6.0) m	7.5	5 m	At max	. reach	
В		1		1		1		1		1		1		Radius
7.5 m	kg					*2,360	*2,360					*2,050	*2,050	4.61 m
6.0 m	kg					*2,960	*2,960	*2,110	*2,110			*1,700	*1,700	6.12 m
4.5 m	kg					*3,280	*3,280	*3,090	2,440			*1,590	*1,590	6.99 m
3.0 m	kg			*5,680	*5,680	*4,060	3,650	*3,400	2,340			*1,590	*1,590	7.45 m
1.5 m	kg			*7,740	6,030	*4,970	3,350	3,500	2,210	*2,080	1,570	*1,670	1,540	7.58 m
G.L.	kg			*6,220	5,650	5,220	3,130	3,380	2,100			*1,850	1,560	7.40 m
−1.5 m	kg	*4,560	*4,560	*8,400	5,590	5,120	3,050	3,330	2,050			*2,210	1,710	6.88 m
−3.0 m	kg	*7,660	*7,660	*7,080	5,690	*4,820	3,080					*3,040	2,130	5.93 m
−4.5 m	kg			*4,330	*4,330							*2,760	*2,760	4.26 m

Lift capacities



- A Reach from swing centreline to arm top
- B Arm top height above/below ground
- C Lift point

Relief valve setting: 34.3 MPa

SK140SRL	c	Boom: 4	.68 m Arm:	: 2.84 m Bu	ıcket: withou	t Counter	weight: 3,150	0 kg + 580 kg	g Shoe: 600) mm Doze	r: blade up			
	А	1.5	5 m	3.0) m	4.5	5 m	6.0) m	7.5	m	At max	c. reach	
В		1		<u> </u>		1	—	1		1		1	-	Radius
7.5 m	kg					*2,360	*2,360					*2,050	*2,050	4.61 m
6.0 m	kg					*2,960	*2,960	*2,110	*2,110			*1,700	*1,700	6.12 m
4.5 m	kg					*3,280	*3,280	*3,090	2,670			*1,590	*1,590	6.99 m
3.0 m	kg			*5,680	*5,680	*4,060	3,980	*3,400	2,560			*1,590	*1,590	7.45 m
1.5 m	kg			*7,740	6,610	*4,970	3,670	*3,780	2,430	*2,080	1,740	*1,670	*1,670	7.58 m
G.L.	kg			*6,220	*6,220	*5,540	3,460	3,680	2,330			*1,850	1,730	7.40 m
−1.5 m	kg	*4,560	*4,560	*8,400	6,170	*5,530	3,370	3,620	2,280			*2,210	1,910	6.88 m
-3.0 m	kg	*7,660	*7,660	*7,080	6,270	*4,820	3,400					*3,040	2,360	5.93 m
-4.5 m	kg			*4,330	*4,330							*2,760	*2,760	4.26 m

SK140SRI	LC	Boom: 4	.68 m Arm:	: 2.84 m Bu	cket: withou	t Counter	weight: 3,150	0 kg + 1,000	kg Shoe: 6	00 mm Do	zer: blade up			
	А	1.5	i m	3.0) m	4.5	i m	6.0) m	7.5	m	At max	. reach	
В		Ī		<u> </u>		-		1		<u> </u>		-		Radius
7.5 m	kg					*2,360	*2,360					*2,050	*2,050	4.61 m
6.0 m	kg					*2,960	*2,960	*2,110	*2,110			*1,700	*1,700	6.12 m
4.5 m	kg					*3,280	*3,280	*3,090	2,830			*1,590	*1,590	6.99 m
3.0 m	kg			*5,680	*5,680	*4,060	*4,060	*3,400	2,730			*1,590	*1,590	7.45 m
1.5 m	kg			*7,740	7,020	*4,970	3,910	*3,780	2,600	*2,080	1,870	*1,670	*1,670	7.58 m
G.L.	kg			*6,220	*6,220	*5,540	3,690	3,890	2,490			*1,850	*1,850	7.40 m
−1.5 m	kg	*4,560	*4,560	*8,400	6,590	*5,530	3,610	3,840	2,440			*2,210	2,050	6.88 m
−3.0 m	kg	*7,660	*7,660	*7,080	6,690	*4,820	3,640					*3,040	2,530	5.93 m
−4.5 m	kg			*4,330	*4,330							*2,760	*2,760	4.26 m

SK140SRL0	C	Boom: 4.68	8 m Arm: 2.38	3 m Bucket: v	vithout Coun	terweight: 3,1	50 kg Shoe: 6	00 mm Doze	r: without			
	Α	1.5	5 m	3.0) m	4.5	5 m	6.0) m	At max	. reach	
В		1		<u> </u>				F		1		Radius
7.5 m	kg									*2,270	*2,270	3.82 m
6.0 m	kg					*3,390	*3,390			*1,800	*1,800	5.56 m
4.5 m	kg			*4,300	*4,300	*3,670	3,650	*3,380	2,280	*1,670	*1,670	6.50 m
3.0 m	kg			*6,560	6,340	*4,430	3,410	3,520	2,190	*1,670	*1,670	7.00 m
1.5 m	kg			*5,220	*5,220	*5,250	3,130	3,390	2,080	*1,760	1,600	7.13 m
G.L.	kg			*6,040	5,330	5,060	2,950	3,290	1,990	*1,980	1,630	6.94 m
−1.5 m	kg	*5,330	*5,330	*8,040	5,350	5,010	2,900	3,270	1,970	*2,440	1,820	6.38 m
−3.0 m	kg	*9,110	*9,110	*6,420	5,490	*4,440	2,970			*3,370	2,370	5.35 m

SK140SRL	С	Boom: 4.68	8 m Arm: 2.38	3 m Bucket: v	vithout Coun	terweight: 3,1	50 kg + 580 kg	Shoe: 600 m	m Dozer: wit	hout		
	А	1.5	5 m	3.0) m	4.5	i m	6.0	m	At max	. reach	
В		-		1		4		-		<u> </u>		Radius
7.5 m	kg									*2,270	*2,270	3.82 m
6.0 m	kg					*3,390	*3,390			*1,800	*1,800	5.56 m
4.5 m	kg			*4,300	*4,300	*3,670	*3,670	*3,380	2,510	*1,670	*1,670	6.50 m
3.0 m	kg			*6,560	*6,560	*4,430	3,730	*3,630	2,420	*1,670	*1,670	7.00 m
1.5 m	kg			*5,220	*5,220	*5,250	3,450	3,680	2,300	*1,760	*1,760	7.13 m
G.L.	kg			*6,040	5,910	5,510	3,280	3,590	2,220	*1,980	1,820	6.94 m
−1.5 m	kg	*5,330	*5,330	*8,040	5,920	*5,450	3,230	3,560	2,190	*2,440	2,030	6.38 m
−3.0 m	kg	*9,110	*9,110	*6,420	6,060	*4,440	3,300			*3,370	2,630	5.35 m





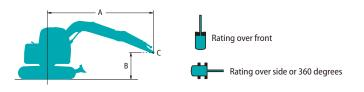
SK140SRL	C	Boom: 4.68	8 m Arm: 2.38	3 m Bucket: v	vithout Coun	terweight: 3,15	50 kg + 1,000 k	g Shoe: 600	mm Dozer: w	ithout		
	Α	1.5	5 m	3.0	m	4.5	5 m	6.0) m	At max	. reach	
В				1				F		1		Radius
7.5 m	kg									*2,270	*2,270	3.82 m
6.0 m	kg					*3,390	*3,390			*1,800	*1,800	5.56 m
4.5 m	kg			*4,300	*4,300	*3,670	*3,670	*3,380	2,670	*1,670	*1,670	6.50 m
3.0 m	kg			*6,560	*6,560	*4,430	3,970	*3,630	2,580	*1,670	*1,670	7.00 m
1.5 m	kg			*5,220	*5,220	*5,250	3,690	3,900	2,470	*1,760	*1,760	7.13 m
G.L.	kg			*6,040	*6,040	*5,650	3,510	3,800	2,380	*1,980	1,950	6.94 m
−1.5 m	kg	*5,330	*5,330	*8,040	6,340	*5,450	3,460	3,780	2,360	*2,440	2,180	6.38 m
−3.0 m	kg	*9,110	*9,110	*6,420	*6,420	*4,440	3,530			*3,370	2,820	5.35 m

SK140SRI	LC	Boom: 4	.68 m Arm:	: 2.84 m Bu	cket: withou	t Counter	weight: 3,150	0 kg Shoe:	600 mm l	Dozer: withou	t			
		1.5	5 m	3.0) m	4.5	i m	6.0) m	7.5	m	At max	c. reach	
В		Ī		<u> </u>	=	4		<u> </u>		<u> </u>	# —	<u> </u>		Radius
7.5 m	kg					*2,360	*2,360					*2,050	*2,050	4.61 m
6.0 m	kg					*2,960	*2,960	*2,110	*2,110			*1,700	*1,700	6.12 m
4.5 m	kg					*3,280	*3,280	*3,090	2,310			*1,590	*1,590	6.99 m
3.0 m	kg			*5,680	*5,680	*4,060	3,470	*3,400	2,210			*1,590	1,530	7.45 m
1.5 m	kg			*7,740	5,710	*4,970	3,170	3,400	2,080	*2,080	1,470	*1,670	1,440	7.58 m
G.L.	kg			*6,220	5,320	5,070	2,950	3,280	1,970			*1,850	1,460	7.40 m
−1.5 m	kg	*4,560	*4,560	*8,400	5,270	4,960	2,860	3,230	1,920			*2,210	1,610	6.88 m
-3.0 m	kg	*7,660	*7,660	*7,080	5,370	*4,820	2,890					*3,040	2,000	5.93 m
−4.5 m	kg			*4,330	*4,330							*2,760	*2,760	4.26 m

SK140SRL	.C	Boom: 4	.68 m Arm	: 2.84 m Bu	ıcket: withou	t Counter	weight: 3,150	0 kg + 580 kg	g Shoe: 600) mm Doze	r: without			
	Α	1.5	5 m	3.0) m	4.5	5 m	6.0) m	7.5	m	At max	. reach	
В		<u> </u>		1		-		4		1		4		Radius
7.5 m	kg					*2,360	*2,360					*2,050	*2,050	4.61 m
6.0 m	kg					*2,960	*2,960	*2,110	*2,110			*1,700	*1,700	6.12 m
4.5 m	kg					*3,280	*3,280	*3,090	2,540			*1,590	*1,590	6.99 m
3.0 m	kg			*5,680	*5,680	*4,060	3,790	*3,400	2,440			*1,590	*1,590	7.45 m
1.5 m	kg			*7,740	6,280	*4,970	3,490	3,690	2,310	*2,080	1,640	*1,670	1,610	7.58 m
G.L.	kg			*6,220	5,900	5,510	3,270	3,570	2,200			*1,850	1,640	7.40 m
−1.5 m	kg	*4,560	*4,560	*8,400	5,840	5,410	3,190	3,520	2,150			*2,210	1,800	6.88 m
−3.0 m	kg	*7,660	*7,660	*7,080	5,940	*4,820	3,220					*3,040	2,230	5.93 m
-4.5 m	kg			*4,330	*4,330							*2,760	*2,760	4.26 m

SK140SRI	.c	Boom: 4	.68 m Arm	: 2.84 m Bu	ıcket: withou	t Counter	weight: 3,15	0 kg + 1,000	kg Shoe: 6	00 mm Do	zer: without			
	А	1.5	5 m	3.0) m	4.5	5 m	6.0) m	7.5	m	At max	. reach	
В		-		1		1		<u> </u>		1		Ī		Radius
7.5 m	kg					*2,360	*2,360					*2,050	*2,050	4.61 m
6.0 m	kg					*2,960	*2,960	*2,110	*2,110			*1,700	*1,700	6.12 m
4.5 m	kg					*3,280	*3,280	*3,090	2,700			*1,590	*1,590	6.99 m
3.0 m	kg			*5,680	*5,680	*4,060	4,030	*3,400	2,600			*1,590	*1,590	7.45 m
1.5 m	kg			*7,740	6,700	*4,970	3,730	*3,780	2,470	*2,080	1,770	*1,670	*1,670	7.58 m
G.L.	kg			*6,220	*6,220	*5,540	3,510	3,790	2,360			*1,850	1,760	7.40 m
−1.5 m	kg	*4,560	*4,560	*8,400	6,260	*5,530	3,420	3,730	2,310			*2,210	1,940	6.88 m
−3.0 m	kg	*7,660	*7,660	*7,080	6,360	*4,820	3,450					*3,040	2,400	5.93 m
−4.5 m	kg			*4,330	*4,330							*2,760	*2,760	4.26 m

Lift capacities



- A Reach from swing centreline to arm top
- B Arm top height above/below ground
- C Lift point

Relief valve setting: 34.3 MPa

SK140SRI	LC	2 Piece I	Boom Arm:	2.38 m Bu	cket: withou	t Counterv	veight: 3,150) kg + 580 kg	Shoe: 600	mm Doze	r: blade up								
		1.:	5 m	3.0 m		4.5 m		6.0) m	7.5	m	At max	. reach						
В		1		<u> </u>		-		4		<u> </u>		<u> </u>		Radius					
7.5 m	kg					*2,540	*2,540					*2,080	*2,080	4.65 m					
6.0 m	kg					*3,850	*3,850	*2,360	*2,360			*1,790	*1,790	6.15 m					
4.5 m	kg			*5,750	*5,750	*4,210	4,150	*3,090	2,610			*1,710	*1,710	7.01 m					
3.0 m	kg	*13,300	*13,300	*7,680	6,800	*4,830	3,770	*3,190	2,450			*1,740	1,700	7.47 m					
1.5 m	kg			*8,480	6,020	*5,310	3,390	*3,560	2,280	*2,490	1,630	*1,850	1,590	7.60 m					
G.L.	kg	*11,660	*11,660	*3,800	*3,800	*5,270	3,170	3,530	2,150			*2,090	1,600	7.42 m					
−1.5 m	kg			*6,170	5,740	*4,710	3,110	*3,460	2,100			*2,550	1,760	6.90 m					
−3.0 m	kg			*4,430	*4,430	*3,540	3,160					*2,340	2,180	5.96 m					

SK140SRL	С	2 Piece Boom Arm: 2.38 m Bucket: withou					veight: 3,150	kg + 1,000	kg Shoe: 6	00 mm Doz	zer: blade up									
	Α	1.5	m	3.0 m		4.5 m		6.0) m	7.5	m	At max	. reach							
В		<u> </u>	-	<u> </u>		l		4	-	1	-		" —	Radius						
7.5 m	kg					*2,540	*2,540					*2,080	*2,080	4.65 m						
6.0 m	kg					*3,850	*3,850	*2,360	*2,360			*1,790	*1,790	6.15 m						
4.5 m	kg			*5,750	*5,750	*4,210	*4,210	*3,090	2,770			*1,710	*1,710	7.01 m						
3.0 m	kg	*13,300	*13,300	*7,680	7,220	*4,830	4,010	*3,190	2,620			*1,740	*1,740	7.47 m						
1.5 m	kg			*8,480	6,440	*5,310	3,620	*3,560	2,450	*2,490	1,760	*1,850	1,720	7.60 m						
G.L.	kg	*11,660	*11,660	*3,800	*3,800	*5,270	3,410	3,750	2,320			*2,090	1,730	7.42 m						
−1.5 m	kg			*6,170	6,160	*4,710	3,340	*3,460	2,270			*2,550	1,890	6.90 m						
−3.0 m	kg			*4,430	*4,430	*3,540	3,400					*2,340	*2,340	5.96 m						

SK140SRL	C	2 Piece E	Boom Arm:	2.84 m Bu	cket: without	t Counterv	veight: 3,150) kg + 580 kg	g Shoe: 600	mm Doze	r: blade up			
		1.5 m		3.0 m		4.5	4.5 m) m	7.5	m	At max	. reach	
В		<u> </u>					_	<u> </u>				<u> </u>		Radius
7.5 m	kg					*3,110	*3,110					*1,920	*1,920	5.35 m
6.0 m	kg					*3,490	*3,490	*2,910	2,730			*1,690	*1,690	6.68 m
4.5 m	kg					*3,910	*3,910	*2,670	2,650			*1,620	*1,620	7.48 m
3.0 m	kg			*7,060	*7,060	*4,570	3,860	*2,800	2,490	2,720	1,710	*1,640	1,550	7.91 m
1.5 m	kg	*19,240	*19,240	*8,280	6,160	*5,160	3,450	3,700	2,300	2,630	1,630	*1,730	1,450	8.03 m
G.L.	kg	*14,700	*14,700	*4,140	*4,140	*5,290	3,180	3,530	2,150	2,550	1,560	*1,930	1,450	7.86 m
−1.5 m	kg	*3,870	*3,870	*6,520	5,640	*4,900	3,070	3,440	2,070			*2,300	1,570	7.38 m
−3.0 m	kg			*5,230	*5,230	*3,940	3,090	*2,790	2,080			*2,310	1,880	6.51 m
−4.5 m	kg	*10,550	*10,550	*5,170	*5,170	*2,020	*2,020					*1,540	*1,540	5.05 m

SK140SRI	SK140SRLC 2 Piece Boom Arm: 2.84 m Bucket: wit						Counterweight: 3,150 kg + 1,000 kg Shoe: 600 mm Dozer: blade up							
	Α	1.5	5 m	3.0	3.0 m		4.5 m) m	7.5	m	At max	c. reach	
В		<u> </u>		1		ŀ		-		1		<u> </u>		Radius
7.5 m	kg					*3,110	*3,110					*1,920	*1,920	5.35 m
6.0 m	kg					*3,490	*3,490	*2,910	2,890			*1,690	*1,690	6.68 m
4.5 m	kg					*3,910	*3,910	*2,670	2,820			*1,620	*1,620	7.48 m
3.0 m	kg			*7,060	*7,060	*4,570	4,100	*2,800	2,650	2,880	1,840	*1,640	*1,640	7.91 m
1.5 m	kg	*19,240	*19,240	*8,280	6,580	*5,160	3,690	*3,780	2,460	2,790	1,760	*1,730	1,570	8.03 m
G.L.	kg	*14,700	*14,700	*4,140	*4,140	*5,290	3,410	3,740	2,310	2,710	1,680	*1,930	1,570	7.86 m
−1.5 m	kg	*3,870	*3,870	*6,520	6,060	*4,900	3,300	*3,580	2,230			*2,300	1,700	7.38 m
−3.0 m	kg			*5,230	*5,230	*3,940	3,320	*2,790	2,250			*2,310	2,030	6.51 m
-4.5 m	kg	*10,550	*10,550	*5,170	*5,170	*2,020	*2,020					*1,540	*1,540	5.05 m





SK140SRL	c	Offset Boor	m Arm: 2.20 r	n Bucket: wit	Bucket: without Counterweight: 3,150 kg + 580 kg Shoe: 600 mm Dozer: blade up								
	А	1.5 m		3.0	3.0 m		4.5 m		6.0 m		. reach		
В		1		1				1		1		Radius	
6.0 m	kg					*2,710	*2,710			*2,620	*2,620	4.52 m	
4.5 m	kg			*4,070	*4,070	*3,580	*3,580			*2,510	*2,510	5.65 m	
3.0 m	kg			*6,030	*6,030	*4,220	3,870	*3,550	2,450	*2,640	2,310	6.21 m	
1.5 m	kg			*8,090	6,210	*4,980	3,510	3,700	2,320	*2,980	2,110	6.37 m	
G.L.	kg			*7,910	5,860	*5,390	3,280	3,580	2,210	3,450	2,140	6.15 m	
−1.5 m	kg	*6,240	*6,240	*7,780	5,860	*5,200	3,210			4,020	2,450	5.51 m	
−3.0 m	kg			*6,030	*6,030					*4,250	3,610	4.25 m	

SK140SRL	C	Offset Boo	m Arm: 2.20 r	n Bucket: wit	hout Counte	rweight: 3,150	kg + 1,000 kg	Shoe: 600 mn	Shoe: 600 mm Dozer: blade up					
			5 m	3.0 m		4.5 m		6.0 m		At max. reach				
В						1		1		1		Radius		
6.0 m	kg					*2,710	*2,710			*2,620	*2,620	4.52 m		
4.5 m	kg			*4,070	*4,070	*3,580	*3,580			*2,510	*2,510	5.65 m		
3.0 m	kg			*6,030	*6,030	*4,220	4,100	*3,550	2,620	*2,640	2,470	6.21 m		
1.5 m	kg			*8,090	6,630	*4,980	3,750	*3,810	2,480	*2,980	2,270	6.37 m		
G.L.	kg			*7,910	6,280	*5,390	3,520	3,800	2,380	3,660	2,300	6.15 m		
−1.5 m	kg	*6,240	*6,240	*7,780	6,280	*5,200	3,450			*4,070	2,640	5.51 m		
−3.0 m	kg			*6,030	*6,030					*4,250	3,860	4.25 m		

SK140SRL	c	Offset Boor	m Arm: 2.50 r	n Bucket: wit	Bucket: without Counterweight: 3,150 kg + 580 kg Shoe: 600 mm Dozer: blade up								
	_ A		m	3.0	3.0 m		4.5 m		6.0 m		. reach		
В		4		1		<u>l</u>		1		1		Radius	
6.0 m	kg					*3,180	*3,180			*2,370	*2,370	4.88 m	
4.5 m	kg					*3,320	*3,320			*2,280	*2,280	5.94 m	
3.0 m	kg			*5,490	*5,490	*3,980	3,920	*3,380	2,470	*2,390	2,160	6.48 m	
1.5 m	kg			*7,710	6,340	*4,790	3,540	*3,700	2,320	*2,670	1,980	6.63 m	
G.L.	kg			*8,070	5,850	*5,300	3,270	3,570	2,200	3,230	2,000	6.42 m	
−1.5 m	kg	*5,660	*5,660	*7,980	5,790	*5,250	3,170			3,690	2,250	5.81 m	
−3.0 m	kg	*9,000	*9,000	*6,500	5,960	*4,300	3,260			*4,120	3,130	4.64 m	

SK140SRL	.C	Offset Boo	m Arm: 2.50 r	m Bucket: wit	hout Counte	rweight: 3,150	kg + 1,000 kg	g Shoe: 600 mm Dozer: blade up					
	A		1.5 m		3.0 m		4.5 m		6.0 m		At max. reach		
В		<u> </u>		1		1		1		1		Radius	
6.0 m	kg					*3,180	*3,180			*2,370	*2,370	4.88 m	
4.5 m	kg					*3,320	*3,320			*2,280	*2,280	5.94 m	
3.0 m	kg			*5,490	*5,490	*3,980	*3,980	*3,380	2,640	*2,390	2,310	6.48 m	
1.5 m	kg			*7,710	6,760	*4,790	3,780	*3,700	2,490	*2,670	2,130	6.63 m	
G.L.	kg			*8,070	6,270	*5,300	3,510	3,780	2,360	*3,240	2,150	6.42 m	
−1.5 m	kg	*5,660	*5,660	*7,980	6,210	*5,250	3,410			*3,870	2,420	5.81 m	
−3.0 m	kg	*9,000	*9,000	*6,500	6,380	*4,300	3,490			*4,120	3,350	4.64 m	

- 1. Do not attempt to lift or hold any load that is greater than these lift capacities at their specified lift point radius and heights. Weight of all accessories must be deducted from the above lift capacities.
- 2. Lift capacities are based on machine standing on level, firm, and uniform ground. User must make allowance for job conditions such as soft or uneven ground, out of level conditions, side loads, sudden stopping of loads, hazardous conditions, experience of personnel, etc.
- 3. Bucket pin attachment point defined as lift point.
- 4. The above lift capacities are in compliance with ISO 10567. They do not exceed 87% of hydraulic lift capacity or 75% of tipping load. Lift capacities marked with an asterisk(*) are limited by hydraulic capacity rather
- than tipping load.

 5. Operator should be fully acquainted with the Operator's and Maintenance Instructions before operating this machine. Rules for safe operation of equipment should be adhered to at all times.

 6. Lift capacities apply to only machine as originally manufactured and normally equipped by KOBELCO CONSTRUCTION MACHINERY CO., LTD.

STANDARD EQUIPMENT

ENGINE

- ISUZU MOTORS LIMITED 4JJ1XDDV A01 diesel engine with turbocharger and intercooler, EU Stage V compliant
- Auto Idle Stop
- Automatic engine deceleration
- Batteries (2 x 12 V 88 Ah)
- Starting motor (24 V 4 kW), 50 amp alternator
- Engine oil pan drain cock
- Double element air cleaner
- Refuelling pump

CONTROL

- Working mode selector (H-mode, S-mode and ECO-mode)
- N&B piping (proportional hand controlled) (Not applicable for offset boom)
- Extra piping (proportional hand controlled)
- Boom, arm safety valves and overload alarm

SWING SYSTEM & TRAVEL SYSTEM

- Swing rebound prevention system
- Straight propel system
- Two-speed travel with automatic shift down
- Sealed & lubricated track links
- 600 mm HD shoes
- Grease-type track adjusters
- Automatic swing brake
- Lower Frame Guard

MIRRORS, LIGHTS & CAMERAS

- Rear view mirror, rear view camera, left side view camera and right side view camera
- Eagle eye view
- Three front working lights (LED)

CAB & CONTROL

- Two control levers, pilot-operated
- Horn, electric
- Integrated left-right slide-type control box
- LED door light (interior)
- Coat hook
- Large cup holder
- Detachable two-piece floor mat
- GRAMMER* air suspension seat with heater
- Retractable seatbelt
- Headrest
- Handrails
- Intermittent parallel wiper with double-spray washer
- Skylight
- Openable top guard (ISO 10262: 1998)
- Tinted safety glass
- Pull-type front window and removable lower front window
- Easy-to-read 10-inch LCD SCREEN multi-display monitor
- Emergency escape hammer
- Radio (AUX & Bluetooth*)
- 12 V converter
- Hands-free telephone
- USB port
- Automatic air conditioner

The air conditioning system on this machine contains fluorinated greenhouse gas HFC-134a (GWP 1430). Quantity of gas 0.8 kg (CO₂ equivalent 1.2 t)

- **OPTIONAL EQUIPMENT**
- Long arm
- Wide range of shoes
- Front-guard protective structure (may interfere with bucket action)
- Additional counterweight (+ 580 kg/+ 1,000 kg)
- Cab top work LED lights (two lights)
- Mechanical suspension seat (Applicable for N&B piping)
- Rain visor (may interfere with bucket action)
- Floating dozer

Note: Standard and optional equipment may vary. Consult your KOBELCO dealer for specifics.

Bluetooth' is a registered trademark of the Bluetooth SIG Inc.

 ${}^*\mathsf{GRAMMER}\ \mathsf{is}\ \mathsf{trademark}\ \mathsf{of}\ \mathsf{GRAMMER}\ \mathsf{AG}.\ \mathsf{registered}\ \mathsf{in}\ \mathsf{Germany}\ \mathsf{and}\ \mathsf{other}\ \mathsf{countries}.$

- Low & High flow piping (proportional hand controlled) (Applicable for offset boom)
- Offset boom
- Quick hitch piping
- Dozer blade (Standard for offset boom)
- Roll sun shade
- Travel alarm



40SRLC SK140SRLC Offset Boom SK140SRLC-7

Note: This catalogue may contain attachments and optional equipment that are not availa that differ from those of machines sold in your areas. Please consult your nearest KOBELCO improvements all designs and specifications are subject to change without advance notice Copyright by KOBELCO CONSTRUCTION MACHINERY CO., LTD. No part of this catalogue ma	O distributor for those items you require. Due to our policy of continuous product
KOBELGO CONSTRUCTION MACHINERY EUROPE B.V. Veluwezoom 15 1327 AE Almere The Netherlands www.kobelco-europe.com	Enquiries To:

POD0339 | January 2024